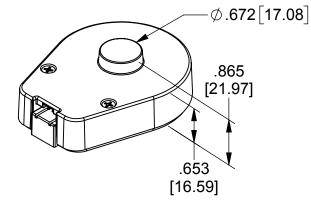
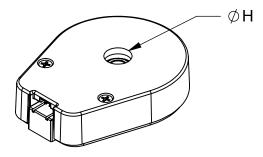
E-OPTION COVER (EXTENSION FOR SHAFT LENGTHS UP TO .750 [19.05])

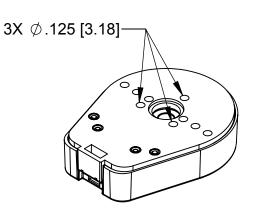


H-OPTION COVER (HOLE FOR SHAFT LENGTHS OVER .750 [19.05])

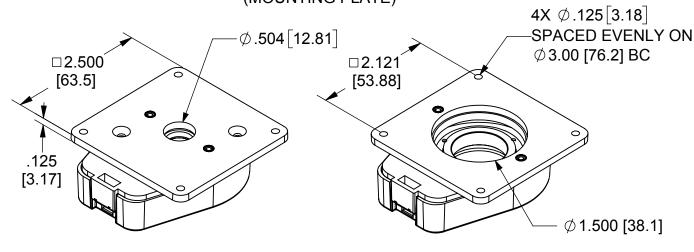


H=.438 [11.13] FOR SHAFT SIZES $\leq \emptyset$.394 [10] H=1.047 [26.59] FOR SHAFT SIZES $> \emptyset$.394 [10]

3-OPTION BASE (.078 HOLES BECOME .125)



M-OPTION BASE (MOUNTING PLATE)



FOR SHAFTS ≤ Ø .394 [10]

FOR SHAFTS $> \emptyset$.394 [10]

REQUIRES AN ADDITIONAL .125 [3.18] SHAFT LENGTH